European Geosciences Union General Assembly 2008 Vienna, Austria, 13–18 April 2008 Session IS23-HS2.3/NH2.7/CL53 Climatic and hydrological perspectives on long-term changes

## The Hurst phenomenon and climate

### Demetris Koutsoyiannis

Department of Water Resources, Faculty of Civil Engineering, National Technical University of Athens, Greece (dk@itia.ntua.gr)

#### Tim Cohn

U.S. Geological Survey, Reston, Virginia, USA (tacohn@usgs.gov)

European Geosciences Union General Assembly 2008 Vienna, Austria, 13–18 April 2008 Session IS23-HS2.3/NH2.7/CL53 Climatic and hydrological perspectives on long-term changes

## Hurst-Kolmogorov pragmaticity and climate

### Demetris Koutsoyiannis

Department of Water Resources, Faculty of Civil Engineering, National Technical University of Athens, Greece (dk@itia.ntua.gr)

#### Tim Cohn

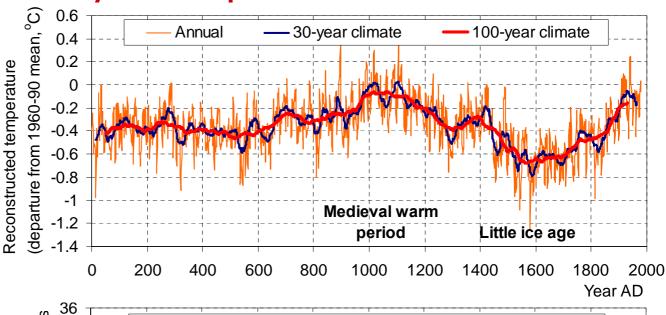
U.S. Geological Survey, Reston, Virginia, USA (tacohn@usgs.gov)

## 1. What is the Hurst-Kolmogorov (HK) pragmaticity?

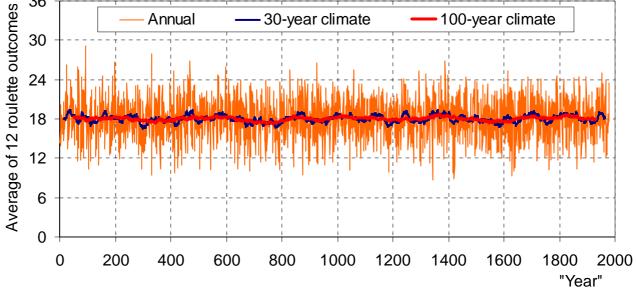
### An introductory example



Proxy data (Northern Hemisphere temperature from Moberg et al., 2005)







### **Definition**

- Hurst-Kolmogorov pragmaticity is
  - the recognition that real world processes behave differently from an ideal roulette wheel,
  - where the differences mainly involve the behaviour of local averages (long excursions from global mean).
- Observation 1: "Real world" processes include Mother Nature's processes (physical, geophysical, astrophysical etc.) and also human-related processes (socio-economical, technological).
- Observation 2: Even a real-world roulette wheel behaves differently from an ideal roulette wheel. To prevent exploitation by a few players who are able to see the difference and to model the behaviour of the real-world roulette wheel, the casinos monitor the performance of their wheels, and rebalance and realign them regularly to keep the result of the spins as nearly random as possible (en.wikipedia.org/wiki/Roulette).
- Observation 3: The recognition of a different behaviour of natural processes calls for quantification of the differences.

### Multi-scale stochastic properties of a HK process

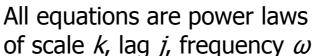
A natural process usually evolves in continuous time t: X(t)

... but we observe or study it in discrete time, averaging it over a fixed time scale k and using discrete time steps i = 1, 2, ...

Properties of the HK process	At an arbitrary observation scale $k = 1$ (e.g. annual)	At any scale k
Standard deviation	$\sigma \equiv \sigma^{(1)}$	$\sigma^{(k)} = k^{H-1} \sigma$ (can serve as a definition of the HK process; $H$ is the Hurst coefficient; $0.5 < H < 1$ )
Autocorrelation function (for lag <i>j</i> )	$ \rho_{j} \equiv \rho_{j}^{(1)} = \rho_{j}^{(k)} \approx H(2 H - 1)  j ^{2H - 2} $	
Power spectrum (for frequency $\omega$ )	$S(\omega) \equiv S^{(1)}(\omega) \approx 4 (1 - H) \sigma^2 (2 \omega)^{1-2 H}$	$s^{(k)}(\omega) \approx 4(1-H) \sigma^2 k^{2H-2} (2 \omega)^{1-2 H}$

A long tail (or fat tail)



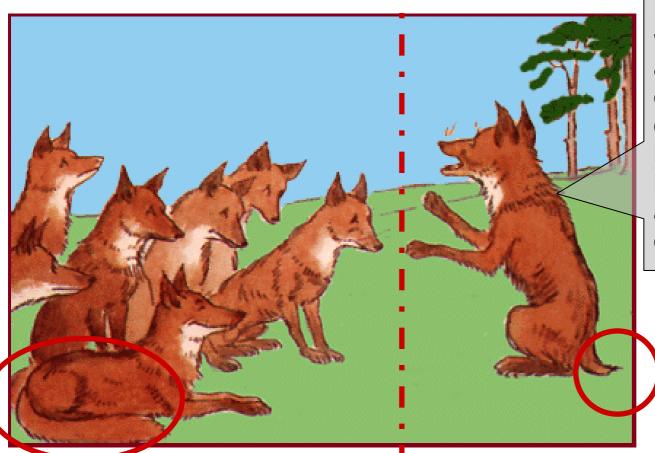


## Illustration of the differences between "roulette" and HK statistics

- Assume we have n = 100 years of annual observations  $x_i^{(1)}$  (i = 1, ..., 100) of a natural process with  $\sigma = 1$  and H = 0.94 (= the value estimated for Moberg *et al.* proxy); the mean  $\mu$  is unknown.
- The value  $x_1^{(100)} = (x_1^{(1)} + ... + x_1^{(100)})/100$  is the sample average.
- We can estimate the true mean  $\mu$  as the sample average  $x_1^{(100)}$ .
- As we have only one value  $x_1^{(100)}$  there is no numerical procedure to calculate the uncertainty of the mean. However, this can be derived theoretically by  $\sigma^{(100)}$ .
- According to classical statistical law  $\sigma^{(k)} = \sigma/\sqrt{k}$ , so  $\sigma^{(100)} = 0.10$ .
- According to HK statistics,  $\sigma^{(k)} = \sigma/k^{1-H}$ , so  $\sigma^{(100)} = 0.76$ .
- To attain HK uncertainty as low as in classical ("roulette") statistics, i.e.  $\sigma^{(n^*)} = 0.10$ , we would need a sample size  $n^* = n^{1/2(1-H)} = 5 \times 10^{16}$  years (3 million times the age of the universe).
- The "roulette"-equivalent sample size n' of a n = 100 years sample exhibiting HK behaviour is  $n' = n^{2(1-H)} = 1.74$  (< 2).

## Can we still reconcile Nature with probability

and statistics?



In the Aesop's
Fable, the Fox,
whose tail was cut in
a trap, tries to
convince all the
other Foxes that
being tailless would
be much more
attractive and
convenient.


Real world processes

– Long tails

Idealized, "roulette" processes
No tails or short tails

## Remedy 1: The Procrustean solution

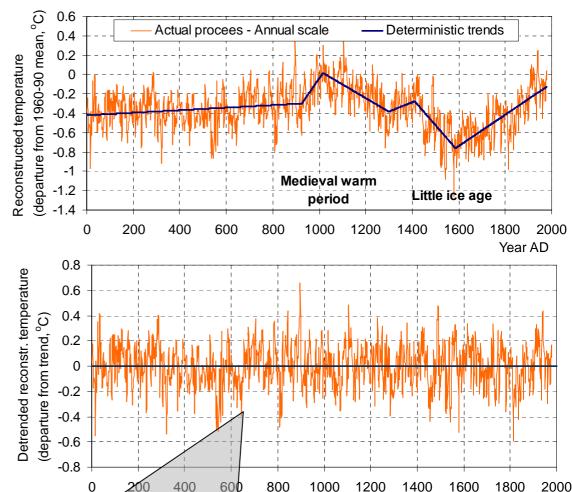
- Long tails are not good. (Manicheism?)
- Long tails are an artefact.
- Cut the long tails.
- Short tails can be convenient.



- It is infeasible to cut the tails fully, i.e. to make autocorrelation disappear.
- Therefore, a short-tail, or exponential autocorrelation has been regarded as acceptable.
- This corresponds to a Markovian dependence  $(\rho_j = \rho^j)$ , defined as the dependence in which the future does not depend on the past if the present is known.
- This Markovian behaviour has been put by many (e.g., Mann and Lees, 1996) as a postulate for Nature (cf. the pre-Keplerian postulate that the astral bodies should follow cyclical orbits).

## Cutting the long tails – Method 1

- Assume a
   convenient
   dichotomy: "Actual"
   = "deterministic" +
   "stochastic".
- Fit a series of linear segments to the time series (using statistical methods).
- Call the fitted lines "deterministic trends" or "nonstationarities".
- Subtract the "trends" from the "actual" time series to get a "stationary stochastic noise".

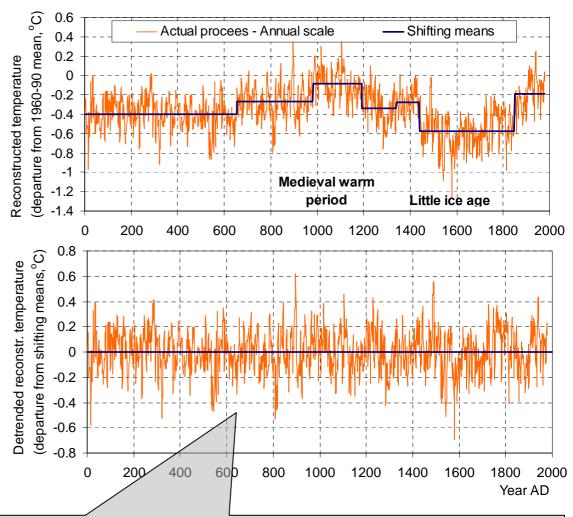


An almost "roulettized" time series ("Almost" because it has autocorrelation – but with short tail)

Year AD

## Cutting the long tails – Method 2

- Use same
   assumptions as
   in Method 1 but
   replace "linear
   trends" with
   "shifting means".
- The methodology is the same and the result similar.



An almost "roulettized" time series ("Almost" because it has autocorrelation – but with short tail)

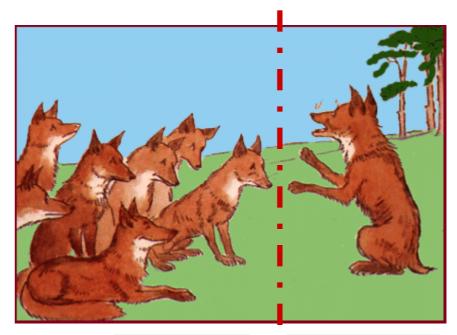
## Is there anything wrong with procrusteanism?

- Theoretical problem
  - "Nonstationarity" is by definition a deterministic function of time.
  - A deterministic function is a function that can be produced by deduction, independently of the data (a priori; e.g. by a model that could predict them).
  - In contrast, the "trends" and "shifts" in the means were inferred by induction based on the data (a posteriori).
  - Hence these fitted lines are not "deterministic" and do not represent nonstationarity.
  - The method implies a confusion between the **observed past** (hence deterministically known, so that "trends" are no more deterministic than the remaining "noise") and the **unknown future**, whose prediction (deterministic or stochastic) is sought.
- Practical problem
  - Given that the "trends" or "shifts" are unpredictable, their existence implies higher uncertainty.
  - However, the "detrending" or "roulettization" gives a false message of reduced uncertainty (initial StD 0.22, final 0.16).

See also: Koutsoyiannis (2006).

## Remedy 2: HK statistics

- Recognize that natural processes are not roulette processes.
- Admit the existence of long tails.
- Make "long tail" an object of science – Investigate causes and study consequences.
- Do not apply "truncation operations" to the observed time series.
- Adapt statistics to describe the natural processes.



Real world processes – Long tails

"Roulette" processes – No tails or short tails

# 2. Historical evolution of the (celebrated) Hurst-Kolmogorov law and its (unfortunate) terminology

## Hurst (1950)

- The motivation of Hurst was the design of the High Aswan Dam on the **Nile** River.
- However the paper was theoretical and explored numerous data sets of diverse fields.
- Hurst did not recognize any peculiarity of Nature nor did he use terms such as "long memory", "long-term persistence", "long-range dependence" etc.
- However, he observed that: "Although in random events groups of high or low values do occur, their tendency to occur in natural events is greater. This is the main difference between natural and random events".

#### AMERICAN SOCIETY OF CIVIL ENGINEERS

Founded November 5, 1852

#### TRANSACTIONS

Paper No. 2447

### LONG-TERM STORAGE CAPACITY OF RESERVOIRS

By H. E. HURST<sup>1</sup>

WITH DISCUSSION BY VEN TE CHOW, HENRI MILLERET, LOUIS M. LAUSHEY, AND H. E. HURST.

#### Synopsis

A solution of the problem of determining the reservoir storage required on a given stream, to guarantee a given draft, is presented in this paper. For example, if a long-time record of annual total discharges from the stream is available, the storage required to yield the average flow, each year, is obtained by computing the cumulative sums of the departures of the annual totals from the mean annual total discharge. The range from the maximum to the minimum of these cumulative totals is taken as the required storage.

## Three things were unfavourable for the dissemination/prevalence of Hurst's study:

- Its direct connection with reservoir storage.
- The use of the complicated "range" statistic.
- □ Its association with the Nile.

## Kolmogorov (1940)

- Kolmogorov studied the stochastic process that describes the behaviour to be discovered in geophysics 10 years later by Hurst.
- The proof of the existence of this process is important, because several researches, ignorant of Kolmogorov's work, regarded Hurst's findings as inconsistent with stochastics and as numerical artefacts.
- It is also important that Kolmogorov's motivation was turbulence (transfer/dissipation of energy among scales in turbulent flows), manifesting a more general applicability of the HK law.

Comptes Rendus (Doklady) de l'Académie des Sciences de l'URSS 1940. Volume XXVI, M 2

MATHEMATIK

WIENERSCHE SPIRALEN UND EINIGE ANDERE INTERESSANTE KURVEN IM HILBERTSCHEN RAUM

Von A. N. KOLMOGOROFF, Mitglied der Akademie

Wir werden hier einige Sonderfälle von Kurven betrachten, denen meine vorhergehende Note «Kurven im Hilbertschen Raum, die gegenüber einer einparametrigen Gruppe von Bewegungen invariant sind» (¹) gewidmet ist.

Unter einer Ähnlichkeitstransformation im Hilbortesbaum H werden wir eine beliebige

= x der Punkte, die auf derselben

.шve педеп, übergeht.

Satz 6. Die Funktion  $B_{\xi}(\tau_1, \tau_2)$ , die der Funktion  $\xi(t)$  der Klasse  $\mathfrak{A}$  entspricht, kann in der Form

$$B_{\xi}(\tau_1, \tau_2) = c \left[ |\tau_1|^{\gamma} + |\tau_2|^{\gamma} - |\tau_1 - \tau_2|^{\gamma} \right]$$

115

- It is unfortunate that Kolmogorov's work did not become widely known.
- The process named by Kolmogorov as Wiener's Spiral (Wienersche Spiralen) is called today "Self-similar process", one case of which is what Mandelbrot called later "fractional Brownian motion".
- Mandelbrot was aware of Kolmogorov's work, as he says: "we discovered (while writing our paper) that fBm's have already been considered (implicitly) by Kolmogorov and others" (Mandelbrot and Van Ness, 1968).

## Lamperti (1962)

#### SEMI-STABLE STOCHASTIC PROCESSES(1)

ву JOHN LAMPERTI

0. Introduction. An interesting chapter in modern probability theory began with the search for all the possible limit distributions for sums of independent, identically-distributed random variables. The result—the theory of the stable laws (see, for instance, [1] or [6])—generalizes and illuminates the original examples of normal convergence with which the problem originated. The purpose of this paper is to formalize and study an analogous situation in the theory of stochastic processes.

- This is a purely mathematical paper.
- It mentions an application to diffusion processes (but not in turbulence and geophysics).
- No reference to Kolmogorov (1940) is given.
- The influence of the paper was minimal.
- The term *semi-stable process*, standing for what we call today a self-similar process, was not widely accepted.

## Mandelbrot & Wallis (1968); Mandelbrot & van Ness (1968)

Mandelbrot offered the most complete theoretical studies, which were also the most influential. VOL. 4, NO. 5

WATER RESOURCES RESEARCH

OCTOBER 1968

Noah, Joseph, and Operational Hydrology

BENOIT B. MANDELBROT

JAMES R. WALLIS

International Business Machines Research Center Yorktown Heights, New York 10598

Dedicated to Harold Edwin Hurst

- ... were all the fountains of the great deep broken up, and the windows of heaven were opened. And the rain was upon the earth forty days and forty nights. Genesis,  $\theta$ , 11-12
- ... there came seven years of great plenty throughout the land of Egypt. And there shall arise after them seven years of famine ... Genesis, 41, 29-30

Abstract. By 'Noah Effect' we designate the observation that extreme precipitation can be very extreme indeed, and by 'Joseph Effect' the finding that a long period of unusual (high or low) precipitation can be extremely long. Current models of statistical hydrology cannot account for either effect and must be superseded. As a replacement, 'self-similar' models ap-

Names given by Mandelbrot that perhaps became obstacles in the widespread recognition of HK:

- Joseph effect (direct connection with the Nile; implies some mystery).
- Fractional Brownian motion, fractional Gaussian noise (too technical and peculiar, not understandable; Nature's verses are not noises).
- □ Short memory/long memory (wrong message leading to incorrect understanding of the physical mechanism a long memory is not realistic).

## Other common names – with some problems

- Hurst phenomenon ("phenomenon" may imply that Mother Nature's reality is something extraordinary or exceptional).
- Long-range dependence (better than "long memory" but perhaps misleading as it does not point to any physical mechanism).
- Long-term persistence (implies some mystery or peculiarity).
- Scaling behaviour (concise and fashionable term, expressing the equivalence of time scales in this behaviour – but scaling is not a physical mechanism but a result of one or more other physical mechanisms or principles).
- Fractional ARIMA process (FARIMA or ARFIMA) (too algorithmicoriented; no information that helps in understanding).
- Brown noise (perhaps points to the fact that brown is not one of the colours of the visible light spectrum but a mixture of colours and also suggestive of "Brownian").

## Klemes (1974)

- Klemes was the first to point out a simple conceptual explanation (long term changes) for HK.
- He pointed out that the "infinite memory" is misleading (in fact it is an effect, not the cause).

VOL. 10, NO. 4 WATER I

#### WATER RESOURCES RESEARCH

#### AUGUST 1974

#### The Hurst Phenomenon: A Puzzle?

#### V. KLEMEŠ

Hydrology Research Division, Inland Waters Directorate, Environment Canada, Ottawa, Ontario

It is shown that the Hurst phenomenon is not necessarily an indicator of infinite memory of a process. It can also be caused by nonstationarity in the mean and by random walks with one absorbing barrier, which often arise in natural storage systems. Attention is drawn to the fact that inferences about physical features of a process, based on operational models, can be not only inaccurate but grossly misleading.

#### Unfortunate developments with Klemes's paper:

- Klemes made extensive use of the term "nonstationarity" for the changes in the mean he assumed.
- Such changes do not necessarily imply nonstationarity. On the contrary, changes in the mean without being deterministic functions of time (as is the case in natural processes) result in a stationary process.
- While Klemes did point out that his final models were in fact stationary, he kept the term "nonstationary" for all changes in the mean; the readers may have overlooked the stationarity of Klemes's final model.
- An extension of Klemes's idea using multiple scales of changes or fluctuations within a stationary setting results in a HK process (Koutsoyiannis, 2002).

## Leland *et al.* (1994, 1995)

- These are the most cited papers on HK (> 3500 citations; cf. Hurst ~1100, Mandelbrot & van Ness ~1900).
- Using long data series they find H between 0.85 and 0.95 for Ethernet LAN traffic.

IEEE/ACM TRANSACTIONS ON NETWORKING, VOL. 2, NO. 1, FEBRUARY 1994

## On the Self-Similar Nature of Ethernet Traffic (Extended Version)

Will E. Leland, Member, IEEE, Murad S. Taqqu, Member, IEEE, Walter Willinger, and Daniel V. Wilson, Member, IEEE

Abstract—We demonstrate that Ethernet LAN traffic is statistically self-similar, that none of the commonly used traffic models is able to capture this fractal-like behavior, that such behavior has serious implications for the design, control, and analysis of high-speed, cell-based networks, and that aggregating streams of such traffic typically intensifies the self-similarity ("burstiness") instead of smoothing it. Our conclusions are supported by a rigorous statistical analysis of hundreds of millions of high quality Ethernet traffic measurements collected between 1989 and 1992, coupled with a discussion of the underlying mathematical and

traffic measurements presented in [14]. Moreover, we illustrate some of the most striking differences between self-similar models and the standard models for packet traffic currently considered in the literature. For example, our analysis of the Ethernet data shows that the generally accepted argument for the "Poisson-like" nature of aggregate traffic, namely, that aggregate traffic becomes smoother (less bursty) as the number of traffic sources increases, has very little to do with reality. In fact, using the degree of self-similarity (which typically

#### On the Self-Similar Nature of Ethernet Traffic

Will E. Leland† wel@bellcore.com

Walter Willinger† walter@bellcore.com

†Bellcore 445 South Street Morristown, NJ 07960-6438 Murad S. Taqqu§ murad@bu-ma.bu.edu

Daniel V. Wilson† dvw@bellcore.com

§Department of Mathematics Boston University Boston, MA 02215

#### Abstract

We demonstrate that Ethernet local area network (LAN) traffic is statistically self-similar, that none of the commonly used traffic models is able to capture this fractal behavior, and that such behavior has serious implications for the design, control, and analysis of high-speed, cell-based networks. Intuitively, the critical characteristic of this self-similar traffic is that there is no natural length of a "burst": at every time scale ranging from a few milliseconds to minutes and hours, similar-looking traffic bursts are evident; we find that aggregating streams of such traffic typically intensifies the self-similarity ("burstiness") instead of smoothing it.

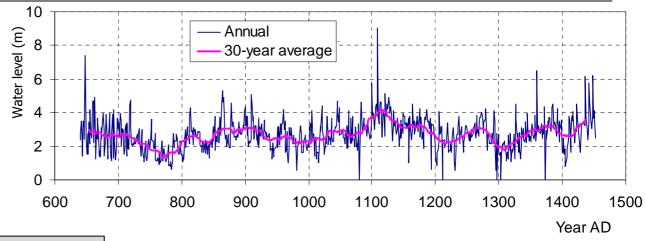
1992 on several Ethernet LANs at the Bellcore Morristown Research and Engineering Center (MRE). Leland and Wilson (1991) present a preliminary statistical analysis of this unique high-quality data and comment in detail on the presence of "burstiness" across an extremely wide range of time scales: traffic "spikes" ride on longer-term "ripples", that in turn ride on still longer term "swells", etc. This self-similar or apparently fractal-like behavior of aggregate Ethernet LAN traffic is very different both from conventional telephone traffic and from currently considered formal models for packet traffic (e.g., pure Poisson or Poisson-related models such as Poisson-batch or Markov-Modulated Poisson processes (Heffes and Lucantoni (1986)), packet-train models (Jain and Routhier (1986)), and

## Terminology proposed

- Hurst-Kolmogorov pragmaticity (see definition in the beginning)
  - Alternative/related names: Hurst-Kolmogorov reality, Hurst-Kolmogorov behaviour, Multi-scale fluctuation (pointing to the fact that this behaviour is none other than fluctuation of processes on multiple scales, including very large scales).
- Hurst-Kolmogorov law (the power law defining the dependence of standard deviation on scale; this produces also the power laws of the autocorrelation function and power spectrum).
  - Related name: Asymptotic Hurst-Kolmogorov law (when the law holds asymptotically for large scales).
- Hurst-Kolmogorov process (the stochastic process in discrete time defined by the Hurst-Kolmogorov law with properties as described in the relevant table).
  - Alternative names: Simple Scaling Stochastic (SSS) Process, Stationary intervals of a self-similar process (precise but complicated); fractional Gaussian noise (if the process is Gaussian; also complicated).
- Hurst-Kolmogorov cumulative process (the cumulative of the Hurst-Kolmogorov process; can be defined in continuous time).
  - Alternative name: Self-similar process.

## 3. Applications to climate

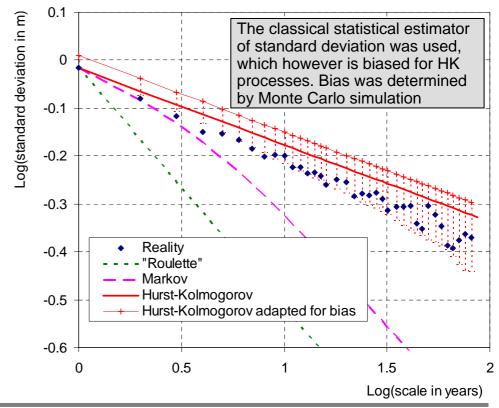
## Nilometer annual minimum water levels





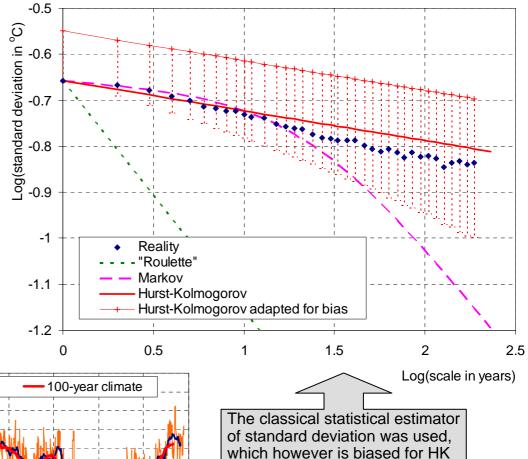
Roda Nilometer

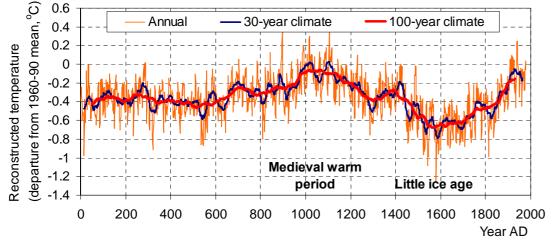
- The longest available instrumental hydroclimatic data set (813 years).
- Hurst coefficient H = 0.84.
- The same *H* is estimated from the simultaneous record of maximum water levels and from the modern record (131 years) of the Nile flows at Aswan.



## Moberg et al. proxy series

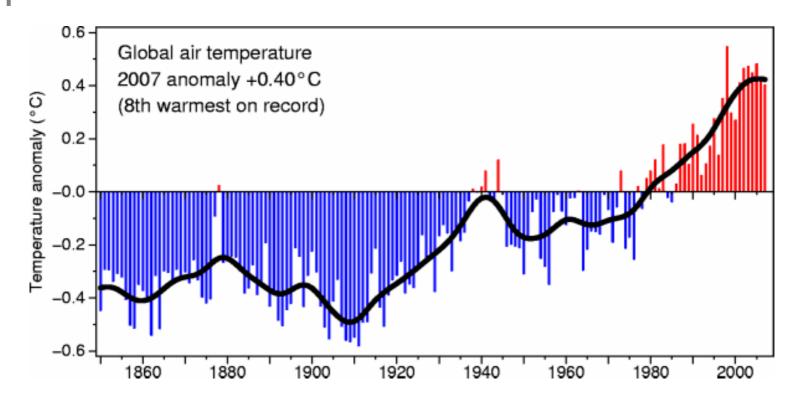
Suggests an HK behaviour with a very high Hurst coefficient: H = 0.94





processes. Bias was determined by Monte Carlo simulation

### Global temperature: Global warming?



From Climatic Research Unit (CRU) Information Sheets <a href="http://www.cru.uea.ac.uk/cru/info/warming/">http://www.cru.uea.ac.uk/cru/info/warming/</a>: "The year 2007 was eighth warmest on record, exceeded by 1998, 2005, 2003, 2002, 2004, 2006 and 2001."

# Déjà vu: the global cooling hypothesis

See also:
Ponte, L., *The*Cooling: Has the
Next Ice Age
Already Begun?,
Prentice Hall,
1976.

#### SCIENCE

#### The Cooling World

There are ominous signs that the earth's weather patterns have begun to change dramatically and that these changes may portend a drastic decline in food production—with serious political implications for just about every nation on earth. The drop in food output could begin quite soon, perhaps only ten years from now. The regions destined to feel its impact are the great wheat-producing lands of Canada and the U.S.S.R. in the north, along with a number of marginally self-sufficient tropical areas-parts of India. Pakistan, Bangladesh, Indochina and Indonesia—where the growing season is dependent upon the rains brought by the monsoon.

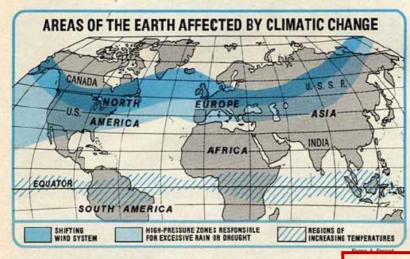
The evidence in support of these predictions has now begun to accumulate so massively that meteorologists are hardreduce agricultural productivity for the rest of the century. If the climatic change is as profound as some of the pessimists fear, the resulting famines could be catastrophic. "A major climatic change would force economic and social adjustments on a worldwide scale," wams a recent report by the National Academy of Sciences, "because the global patterns of food production and population that have evolved are implicitly dependent on the climate of the present century."

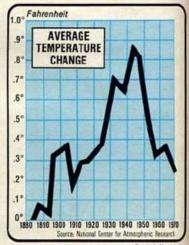
A survey completed last year by Dr. Murray Mitchell of the National Oceanic and Atmospheric Administration reveals a drop of half a degree in average ground temperatures in the Northern Hemisphere between 1945 and 1968. According to George Kukla of Columbia University, satellite photos indicated a sudden, large increase in Northern Hemisphere snow cover in the winter of 1971-72. And

ic change is at least as fragmentary as our data," concedes the National Academy of Sciences report. "Not only are the basic scientific questions largely unanswered, but in many cases we do not yet know enough to pose the key questions."

Extremes: Meteorologists think that they can forecast the short-term results of the return to the norm of the last century. They begin by noting the slight drop in over-all temperature that produces large numbers of pressure centers in the upper atmosphere. These break up the smooth flow of westerly winds over temperate areas. The stagnant air produced in this way causes an increase in extremes of local weather such as droughts, floods, extended dry spells, long freezes, delayed monsoons and even local temperature increases—all of which have a direct impact on food supplies.

"The world's food-producing system," warns Dr. James D. McQuigg of NOAA's Center for Climatic and Environmental Assessment, "is much more sensitive to

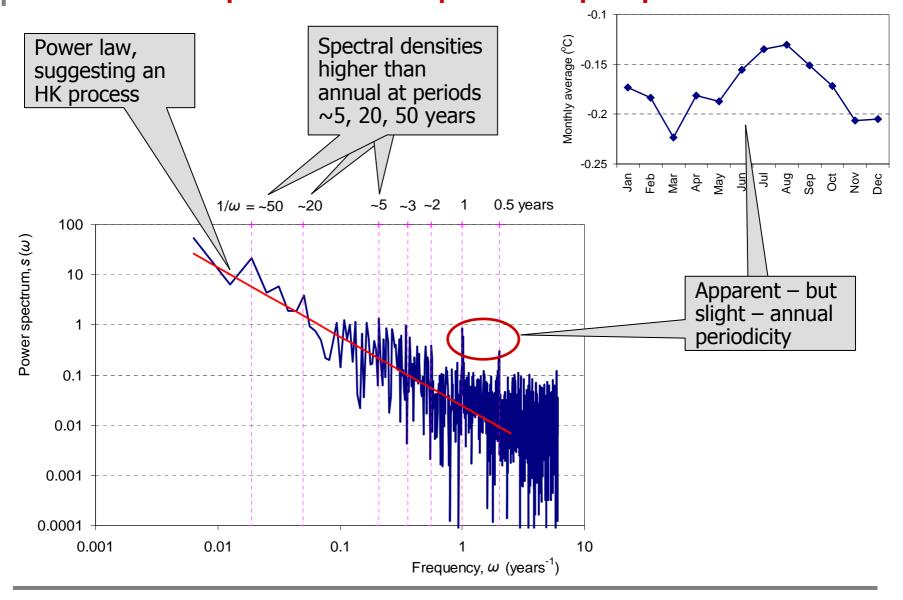




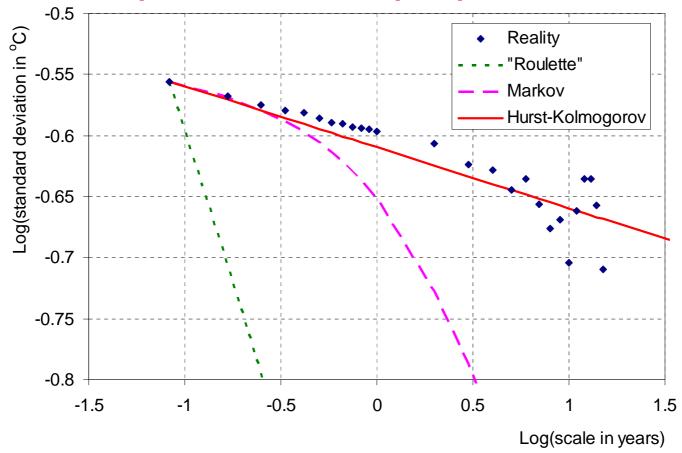
PETER GWYNNE with bureau reports

Newsweek, April 28, 1975

## Global temperature: Spectral properties

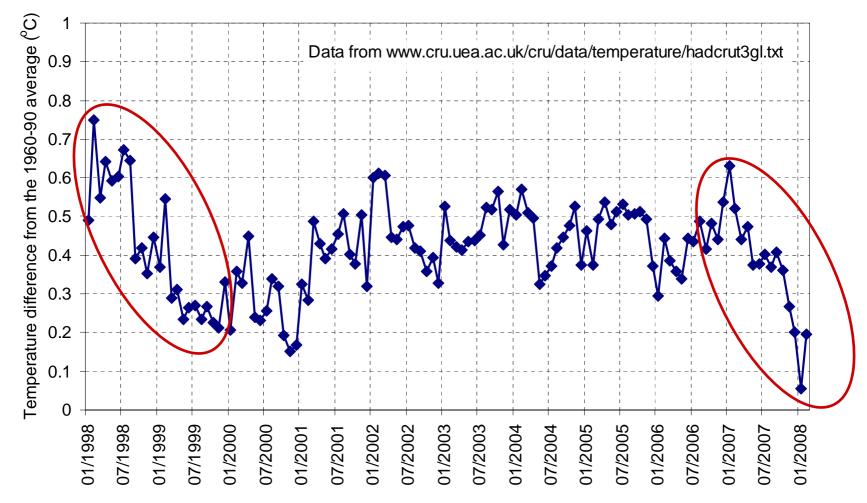


## Global temperature: HK properties



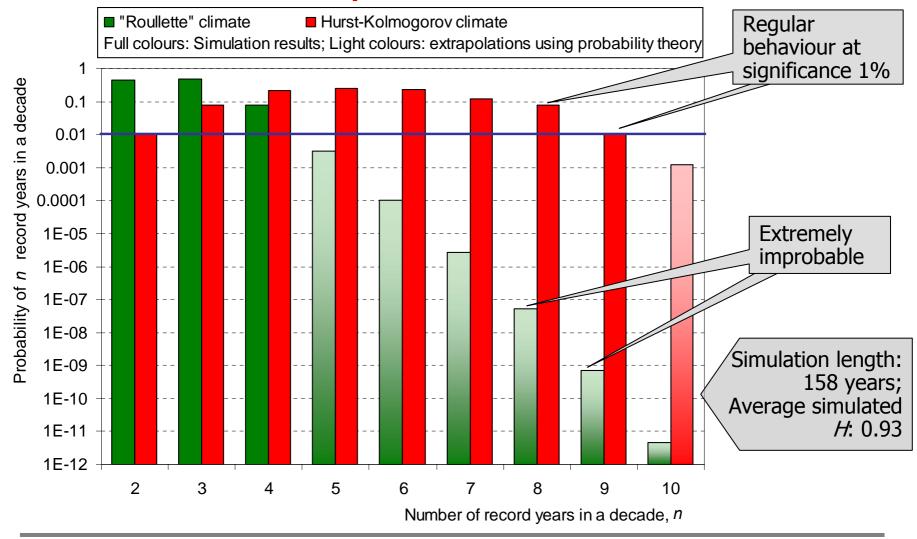
- Suggests an HK behaviour (see also Cohn and Lins, 2005, and Koutsoyiannis and Montanari, 2007).
- The same (very high) Hurst coefficient as in Moberg *et al.* proxy: H = 0.94

## Evolution of the global temperature in the last ten years (from CRU; combined land and marine)



Even merely these 10 years indicate a HK behaviour with H = 0.92!

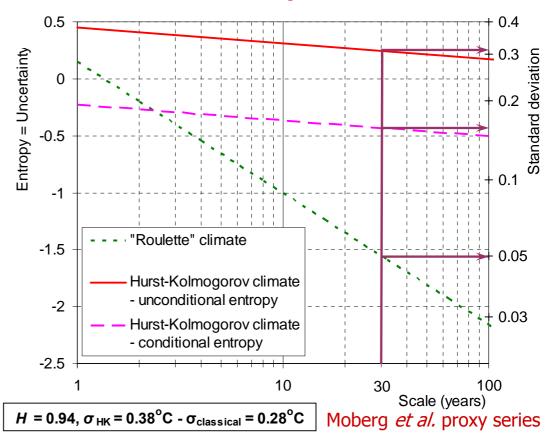
## Global temperature: How probable are eight or nine warmest years in a decade?



## 4. Concluding remarks

## Does HK imply higher predictability? (in comparison to "roulette" climate)

- Definitely **no**, particularly on climatic scales.
- On the contrary, it implies much lower predictability on scales longer than 2-3 years.
- Dependence improves predictability only at small scales and short lead times.
- Particularly HK dependence dramatically reduces predictability on climatic (e.g. 30-year) scales.



- Unconditional entropy: No past observation available
- Conditional entropy: All past is observed
- "Roulette" climate is indifferent to past observations
- See details in Koutsoyiannis (2005), K. et al. (2007)

## Do we have enough data points to estimate *H*?

- HK behaviour is hidden if samples are small ( $n < \sim 100$ ; see e.g. Koutsoyiannis, 2003).
- The estimation of H is uncertain even for n > 100.
- However the HK behaviour seems to be a generalized pragmaticity.
  - Not only in the Nile but in all rivers.
  - Not only in hydrology but also in climatology.
  - Not only in climatology but also in all geophysical processes.
  - Not only in geophysical processes but also in physical processes.
  - Not only in physical processes but also in human-related (e.g. technological and economical) processes.
- Those who wish to have enough data points, they can experiment with other fields: Turbulence and electronics can provide arbitrary long data sets.

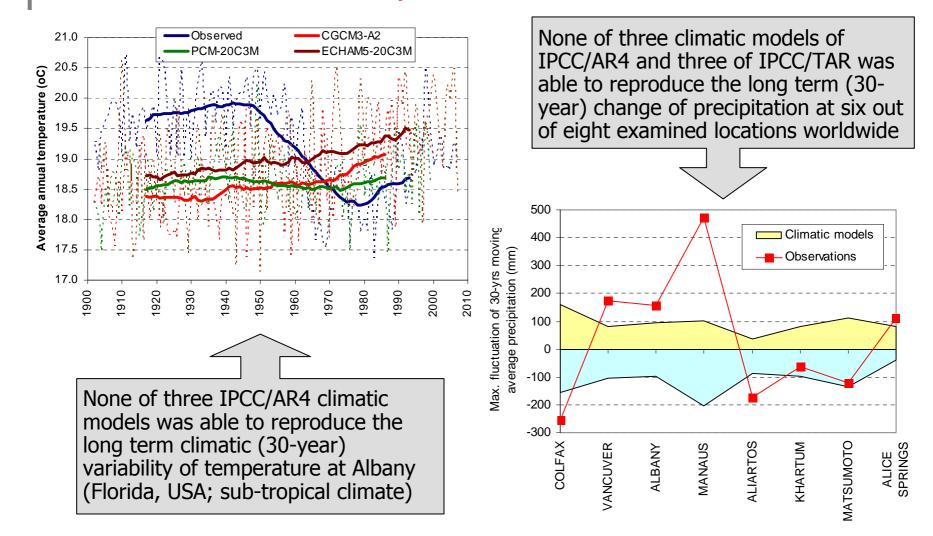
## Can we prove statistically that *H* is significantly different from 0.5?

- Definitely, yes, in all of the cases, in which the null hypothesis involves pure randomness ("roulette" behaviour); see Cohn & Lins (2005).
  - In fact this is indirectly done in all abundant publications that detect "trends" in hydroclimatic time series (usually locating alternating trends in different time periods or different sites of a region; see Hamed, 2008).
  - Just replace the fallacious alternative hypothesis
     "deterministic trend" with "H > 0.5".
- Perhaps, no, if the null hypothesis contains another type of dependence.
  - In the latter case, neither can one reject the hypothesis that H is significantly different from, say, 0.9 (an estimated value).
  - Suggestion: Instead of significance testing, take Jaynes's (2003) approach: calculate the odds of the two alternative hypotheses and choose the one with higher probability.

## Is HK supported by a climatological explanation rooted in the physics?

- Which physics?
  - Is physics just Newton's laws and mechanistic analogues?
  - Does physics include thermodynamics and entropy?
  - Does entropy have a conceptual definition (Clausius,  $\sim$ 1850,  $d\varphi = dQ/T$ ) or a probabilistic definition (Boltzmann-Gibbs-Shannon-Jaynes,  $\sim$ 1870-1960,  $\varphi = E[-\ln(f(x))]$ ?
- Explanation 1 (more conceptual): Multi-scale fluctuation
  - No conservation laws hold for natural quantities other than mass, momentum, energy.
  - So any other process need not have a constant mean.
  - This is true even for mass, momentum and energy in diffusive processes (open systems with exchange of matter).
  - See demonstration in Koutsoyiannis (2008; this EGU Assembly).
- Explanation 2 (more mathematical): Maximum entropy (= maximum uncertainty)
  - Maximize entropy but not on a single arbitrary time scale.
  - See details in Koutsoyiannis (2005).

### Do climate models reproduce HK?



For more information: Visit the poster by Koutsoyiannis et al. (afternoon session)

### **Epilogue**

- "Φύσις κρύπτεσθαι φιλεῖ"
   (Nature loves to be hidden; Heraclitus)
- "Άρμονίη ἀφανής φανερῆς κρέσσων"
   (Hidden harmony is better than shown;
   Heraclitus)
- "He who loves practice without theory is like the sailor who boards ship without a rudder and compass and never knows where he may cast" (Leonardo da Vinci)

### References

- Cohn, T. A., and H.F. Lins, Nature's style: Naturally trendy, Geophys. Res. Lett., 32(23), L23402, doi:10.1029/2005GL024476, 2005.
- Hamed, K.H., Trend detection in hydrologic data: The Mann-Kendall trend test under the scaling hypothesis, *J. Hydrol.*, 349(3-4), 350-363, 2008.
- Hurst, H.E., Long term storage capacities of reservoirs. Trans. Am. Soc. Civil Engrs, 116, 776–808, 1951 (Publi8hed in April 1950 as Proceedings Separate No. 11).
- Jaynes, E.T. (2003), *Probability Theory: The Logic of Science*, Cambridge University Press.
- Klemes, V. The Hurst phenomenon: A puzzle?, Water Resour. Res., 10(4) 675-688, 1974.
- Kolmogorov, A.N., Wienersche Spiralen und einige andere interessante Kurven in Hilbertschen Raum, Dokl. Akad. Nauk URSS, 26, 115–118, 1940.
- Koutsoyiannis, D., The Hurst phenomenon and fractional Gaussian noise made easy, *Hydrological Sciences Journal*, 47(4), 573–595, 2002.
- Koutsoyiannis, D., Climate change, the Hurst phenomenon, and hydrological statistics, *Hydrological Sciences Journal*, 48(1), 3–24, 2003.
- Koutsoyiannis, D., Uncertainty, entropy, scaling and hydrological stochastics, 2, Time dependence of hydrological processes and time scaling, Hydrological Sciences Journal, 50(3), 405–426, 2005.
- Koutsoyiannis, D., Nonstationarity versus scaling in hydrology, Journal of Hydrology, 324, 239–254, 2006.
- Koutsoyiannis, D., Long tails of marginal distribution and autocorrelation function of rainfall produced by the maximum entropy principle, European Geosciences Union General Assembly 2008, Geophysical Research Abstracts, Vol. 10, Vienna, 10751, European Geosciences Union, 2008.
- Koutsoyiannis, D., and A. Montanari, Statistical analysis of hydroclimatic time series: Uncertainty and insights, Water Resources Research, 43(5), W05429.1–9, 2007.
- Koutsoyiannis, D., A. Efstratiadis, and K. Georgakakos, Uncertainty assessment of future hydroclimatic predictions: A comparison of probabilistic and scenario-based approaches, *Journal of Hydrometeorology*, 8(3), 261–281, 2007.
- Koutsoyiannis, D., N. Mamassis, A. Christofides, A. Efstratiadis, and S.M. Papalexiou, Assessment of the reliability of climate predictions based on comparisons with historical time series, European Geosciences Union General Assembly 2008, Geophysical Research Abstracts, Vol. 10, Vienna, 09074, European Geosciences Union, 2008.
- Lamperti, J., Semi-Stable Stochastic Processes, *Transactions of the American Mathematical Society*, 104(1), 62-78, 1962.
- Leland, W.E., M.S. Taqqu, W. Willinger and D.V. Wilson (1994), On the self-similar nature of Ethernet traffic (extended version) *IEEE/ACM Transactions on Networking*, 2(1), 1-15.
- Leland, W.E., M.S. Taqqu, W. Willinger and D.V. Wilson (1995), On the self-similar nature of Ethernet traffic, *ACM SIGCOMM Computer Communication Review*, 25(1), 202—213.
- Mandelbrot, B.B., and J.W. van Ness, Fractional Brownian Motion, fractional noises and applications, SIAM Review, 10, 422-437, 1968.
- Mann, M.E., and J.M. Lees, Robust estimation of background noise and signal detection in climatic time series, Clim. Change, 33, 409–445, 1996.
- Mandelbrot, B.B., and J.R. Wallis, Noah, Joseph, and operational hydrology, *Water Resour. Res.*, 4(5), 909-918, 1968.
- Moberg, A., D.M. Sonechkin, K. Holmgren, N.M. Datsenko, and W. Karlen, Highly variable Northern Hemisphere temperatures reconstructed from low- and high-resolution proxy data, *Nature*, 433(7026), 613-617. 2005
- Ponte, L., *The Cooling: Has the Next Ice Age Already Begun?*, Prentice Hall, 1976.

For more information: Visit the poster by Koutsoyiannis et al. (afternoon session)